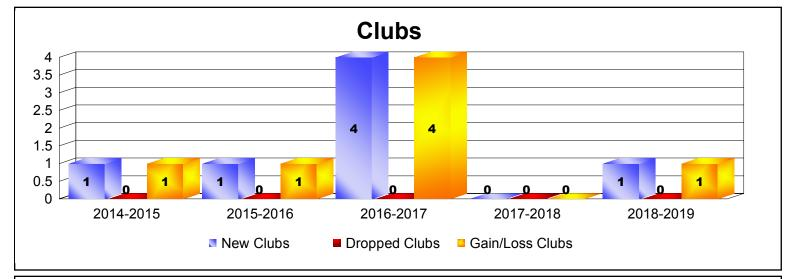
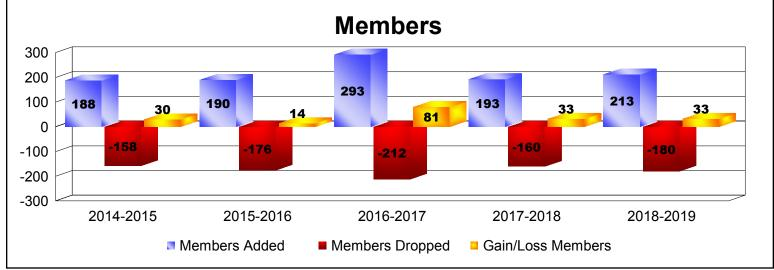
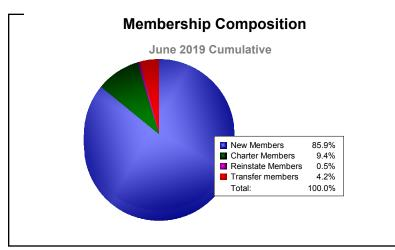
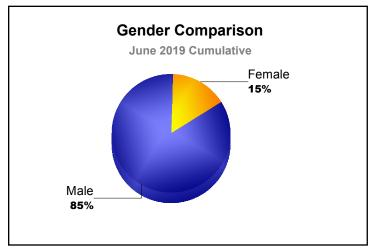
District 111MN As of June 2019 Cumulative

| Year | New Clubs | Dropped Clubs | Gain/ Loss Clubs | New Members | Charter Members | Reinstate Members | Transfer Members | Total Member Added | Total Members Dropped | Gain/ Loss Members |
|-----------|--------------|------------------|------------------------|----------------|--------------------|----------------------|---------------------|--------------------------|-----------------------------|--------------------------|
| 2014-2015 | 1 | 0 | 1 | 146 | 27 | 0 | 15 | 188 | -158 | 30 |
| 2015-2016 | 1 | 0 | 1 | 161 | 23 | 1 | 5 | 190 | -176 | 14 |
| 2016-2017 | 4 | 0 | 4 | 194 | 86 | 2 | 11 | 293 | -212 | 81 |
| 2017-2018 | 0 | 0 | 0 | 179 | 2 | 1 | 11 | 193 | -160 | 33 |
| 2018-2019 | 1 | 0 | 1 | 183 | 20 | 1 | 9 | 213 | -180 | 33 |
| Average | 1 | 0 | 1 | 173 | 32 | 1 | 10 | 215 | -177 | 38 |









MBR0065 Page 1 of 1 10/3/2019 3:08:17PM